

#### Obesity

\*data set from National Child Measurement Programme, NHS Digital

#### **OBESE CHILDREN IN RECEPTION YEAR**

8.15%

170 children in Rochford

9.55%

4,180 children in Essex

9.88%

154,813 children in England

#### **OBESE CHILDREN IN YEAR 6**

17.19%

385 children in Rochford

19.49%

8,600 children in Essex

21.61%

365,916 children in England

under 16's in Rochford









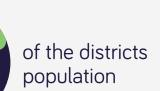




Universal Credit provides a single payment based upon the circumstances of the household to provide support for housing costs, children and childcare costs with additions for disabled people and carers.

residents on universal credit

#### \*data set from Census 2021



\*data set from Department for Work and Pensions

of the districts population

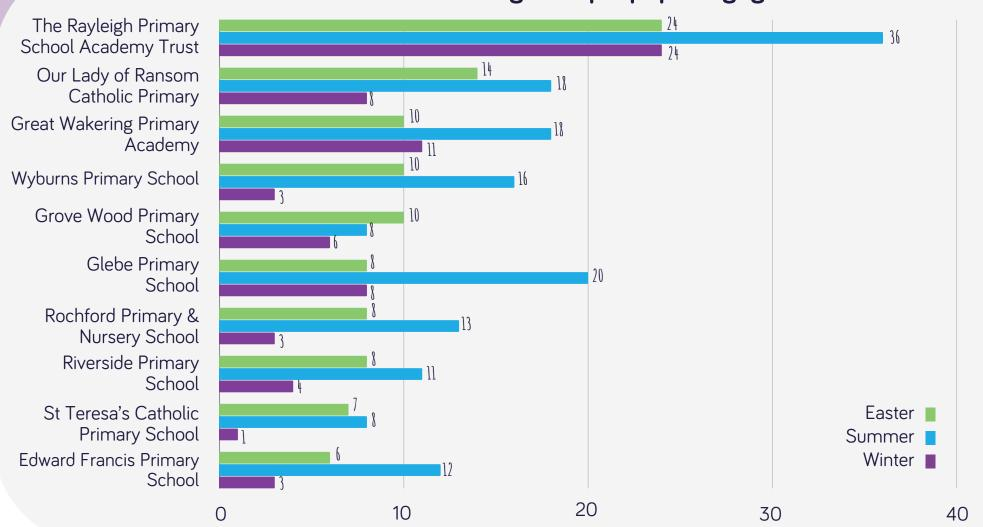
#### Our area

\*data set from Department for Work and Pensions

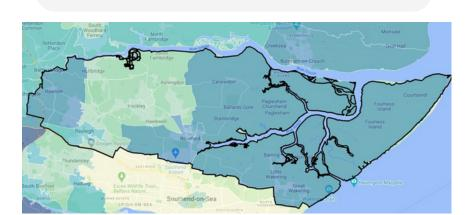
### CHILDREN LIVING IN ABSOLUTE LOW-INCOME **FAMILIES**



# Schools in Rochford with high unique pupil engagement



# Heat map of FSM





### Rochford schools with highest % of 'income-related' free school meal pupils

'income-related' free school meal pupils in Rochford



#### The King Edmund School

free school

FSM and SEN pupils



of the school on Free School Meals

#### The Sweyne Park School, Rayleigh

free school

FSM and SEN pupils



of the school on Free School Meals

#### The Fitzwimarc School, Rayleigh

free school

**?** FSM and SEN pupils



of the school on Free School Meals

#### Greensward Academy, Hockley

SEN pupils



of the school on Free School Meals

#### Holt Farm Junior School

FSM and SEN pupils



of the school on Free School Meals

### **Great Wakering Primary**

free school

) FSM and SEN pupils



of the school on Free School Meals

## Rayleigh Primary School

**Q** FSM and SEN pupils

FSM and

SEN pupils



of the school on Free School Meals

# Rochford Primary & Nursery School

free school meal pupils



of the school on Free School

# Glebe Primary School, Rayleigh

free school



of the school on Free School Meals

#### Grove Wood Primary School, Rayleigh

SEN pupils

FSM and

SEN pupils



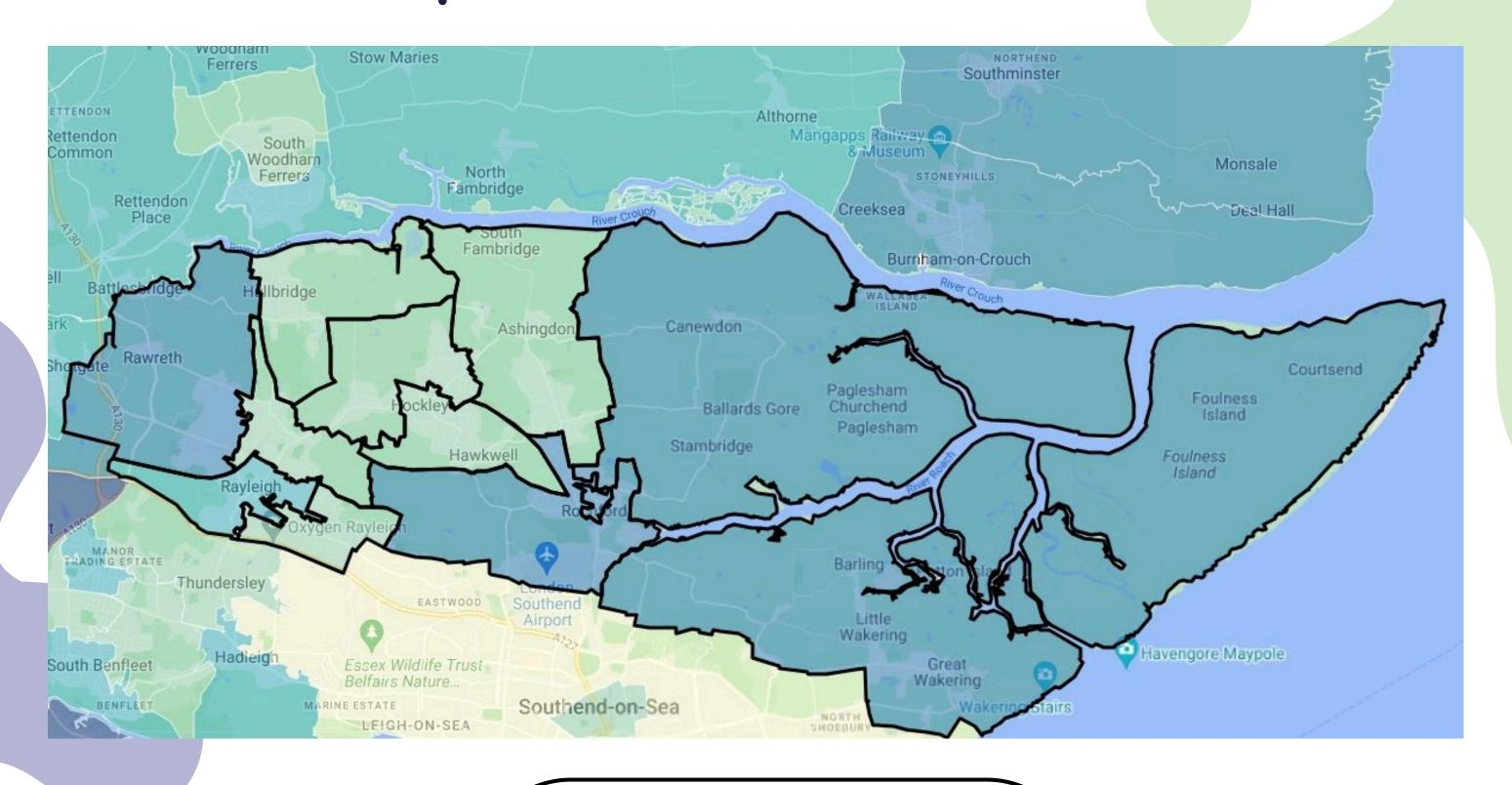
of the school on Free School Meals








# Rochford FSM Heat Map







# Rochford School Stats

# Unique Pupil Engagement In Schools

School	Easter Release	Summer Release	Winter Release
The Rayleigh Primary School Academy Trust	24	36	24
Our Lady of Ransom Catholic Primary School	14	18	8
Great Wakering Primary Academy	10	18	11
Wyburns Primary School	10	16	3
Grove Wood Primary School	10	8	6
Glebe Primary School	8	20	8
Rochford Primary and Nursery School	8	13	3
Riverside Primary School	8	11	4
St Teresa's Catholic Primary School	7	8	1
Edward Francis Primary School	6	12	3
Holt Farm Junior School	6	9	7
Down Hall Primary School	5	9	1
Plumberow Primary Academy	5	8	2
The King Edmund School	3	4	2
Waterman Primary Academy	2	8	2
The Fitzwimarc School	2	5	4
Ashingdon Primary Academy	2	3	1
Canewdon Endowed Church of England Voluntary Controlled Primary School	1	7	4
Greensward Academy	1	2	4





# Rochford FSM School Stats

# 'Income-Related' Free School Meal Schools

income-netated Tree School Meat Schools					
School	FSM Number	FSM + SEN	FSM%		
The King Edmund School	375	63	25.0%		
The Sweyne Park School	211	42	14.2%		
The Fitzwimarc School	182	35	10.3%		
Greensward Academy	135	22	8.7%		
Holt Farm Junior School	89	15	29.2%		
Great Wakering Primary Academy	85	22	20.4%		
Rayleigh Primary School	82	19	17.8%		
Rochford Primary & Nursery School	75	13	32.8%		
Glebe Primary School	74	13	17.2%		
Grove Wood Primary School	59	13	9.4%		
Down Hall Primary School	51	6	19.3%		
Riverside Primary School	49	5	13.7%		
St Teresa's Catholic Primary School, Rochford	47	17	29.0%		
Our Lady of Ransom Catholic Primary School	44	13	11.0%		
Waterman Primary Academy	44	8	59.5%		
Barling Magna Primary Academy	41	9	23.3%		
Wyburns Primary School	41	8	20.9%		
Plumberow Primary School	40	7	6.4%		
Holt Farm Infant School	37	5	18.7%		
Westerings Primary Academy	36	11	9.0%		
Edward Francis Primary School	34	8	8.1%		
Ashingdon Primary Academy	23	6	10.8%		
Hockley Primary School	20	3	5.9%		
Stambridge Primary Academy	20	1	19.6%		
St Nicholas' Church of England Primary School, Rayleigh	7	2	4.9%		
Canewdon Endowed Church of England (Voluntary Controlled) Primary School	6	2	5.5%		
Poplar Adolescent Unit	0	0	0.0%		



